

TENES

WHEELS & TIRES MODEL YEAR '24 BROCHURE

POLARI

53



 Tread patterns optimized for extreme traction

 Ideal for both hard-pack and loose trail



PRO ARMOR DUAL-THREAT

• Dual-compound technology and radial construction offer performance in all terrains • Softer durometer rubber on outer edge for overall superior grip and feel

• Harder durometer rubber in the middle for increased traction during acceleration and longer tread life

			TREAD DEPTH	TIRE WEIGHT	PLY RATING	SIDEWALL BELTS	LOAD RATING	RGR RZR	GRL SPM V
4	26" × 9" R14 5416340	FRONT	16mm	27 LBS			910 LBS		
5	26" × 11" R14 5416341	REAR		30 LBS			1,110 LBS		
5	29" × 9" R14 5416342	FRONT		30 LBS	10	3	1,110 LBS		
3	29" × 11" R14 5416343	REAR		35 LBS			1,320 LBS		
5	32" × 10" R15 5416753	FRONT/ REAR		38 LBS			1,990 LBS	*	



PRO ARMOR CRAWLER XG

• Built to crawl over all obstacles, both large and small

• A soft, sticky compound makes this tire ideal for both rock crawling and desert running

• 8-ply, triple-belted ballistic sidewalls resist punctures

			TREAD DEPTH	TIRE WEIGHT	PLY RATING	SIDEWALL BELTS	LOAD RATING	RGR	RZR GRL	MdX XXP
14 ⁻	30" × 10" R14 5415616			38 LBS		3	1,280 LBS			
14 ⁻	32" × 10" R14 5416113		20 mm	41 LBS			1,420 LBS			
15"	28" × 10" R15 5416346			33 LBS			1,100 LBS			
15"	30" × 10" R15 5416397	FRONT/ REAR		39 LBS	8		1,280 LBS	*		
15"	32" × 10" R15 5416699			42 LBS			1, 390 LBS	*		
15"	33" × 10" R15 5418255			44 LBS			1,520 LBS			
16" ↓	32" × 10.5" R16 5416401			44 LBS			1,420 LBS			

*ONLY COMPATIBLE WITH RANGER XD 1500



PRO ARMOR CRAWLER XR

• Premium grip for all terrains, from the trail to the rocks

- Square block profile for even surface contact
- A tougher durometer than the XG to take on the toughest the trail has to offer

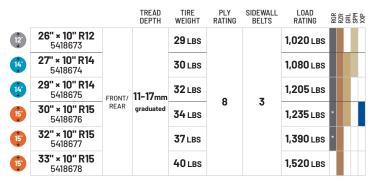


NEW **PRO ARMOR TREKKER**

• Specialized tread design provides a quiet ride

• Graduated lug depth maximizes the contact patch for ultimate predictability

• 8-ply, triple belted nylon construction



*ONLY COMPATIBLE WITH RANGER XD 1500



PRO ARMOR ATTACK 2.0

- · Engineered for excellent hard-pack performance
- Dual-compound technology and radial construction offer performance in all terrains
- Tight tread pattern for quieter ride



X TERRAIN

• Built to perform through the toughest obstacles on any trail • Durability-driven design to provide a comfortable, confident ride • 8-ply, triple-belted ballistic sidewalls resist punctures

			TREAD DEPTH	TIRE WEIGHT	PLY RATING	SIDEWALL BELTS	LOAD RATING	RGR RZR GRL SPM XXP
14"	27" × 9" R14 5418330	FRONT	16 mm	26 lbs			805 LBS	
14"	27" × 11" R14 5418331	REAR		31 lbs	8	3	965 LBS	
14"	29" × 9" R14 5418332	FRONT		30 lbs	0	5	1,100 LBS	
14	29" × 11" R14 5418333	REAR		35 lbs			1, 320 LBS	



PRO ARMOR ATTACK

- The best all-purpose tire for all-season traction in any terrain
- Unique, full-face tread design
- Harder durometer lugs promote extended wear, increasing tire life
- Wider spaced lugs provide more grip in softer terrain

			TREAD DEPTH	TIRE WEIGHT	PLY RATING	SIDEWALL BELTS	LOAD RATING	RGR RZR GRL XXP XXP
14"	26" × 9" R14 5415613	FRONT	23 mm	28 LBS	8	7	910 LBS	
14"	26" × 11" R14 5415614	REAR		32 LBS		3	1,320 LBS	



2

*ONLY COMPATIBLE WITH RANGER XD 1500



PRO ARMOR PRO RUNNER

- Designed to be lightweight, high-performance and quicker in corners/flats
- Triple-belted sidewalls offer extra protection where it's needed the most
- Lug separation provides a great grip and an easy clean in mud and sand

			TREAD DEPTH	TIRE WEIGHT	PLY RATING	SIDEWALL BELTS	LOAD RATING	RGR RZR GRL SPM XXP
15	30" × 9" R15 5417531			30 LBS			1,170 LBS	*
15	32" × 9.5" R15 5417532	FRONT/ REAR		36 LBS	8	3	1,390 LBS	*
15"	33" × 9.5" R15 5417533			38 LBS			1,480 LBS	

*ONLY COMPATIBLE WITH RANGER XD 1500



PRO ARMOR CRAWLER AT

- Directional tread for optimal performance
- Greater lug separation for easy mud clean out
- 8-ply, triple-belted ballistic sidewalls resist punctures

			TREAD DEPTH	TIRE WEIGHT	PLY RATING	SIDEWALL BELTS	LOAD RATING	RGR GRL SPM XXP
15"	30" × 10" R15 5417534	FRONT/	10	36 LBS	8	3	1,280 LBS	
15	32" × 10" R15 5417535	REAR	18mm	39 LBS			1,390 LBS	*

*ONLY COMPATIBLE WITH RANGER XD 1500



PRO ARMOR CRAWLER XP

- Ideal for overlanding, rock crawling and desert running with a soft, sticky compound
- Built to maneuver over large and small obstacles
- 8-ply, triple-belted ballistic sidewalls with anti-puncture strength

			TREAD DEPTH	TIRE WEIGHT	PLY RATING	SIDEWALL BELTS	LOAD RATING	RGR RZR GRL SPM XXP
15"	30" × 10" R15 5418329	FRONT/	FRONT/	38 LBS	•	3	1,280 LBS	•
15	32" × 10" R15 5418110	REAR	ZUmm	42 LBS	8	5	1,390 LBS	*

*ONLY COMPATIBLE WITH RANGER XD 1500



 Tread patterns optimized for extreme traction

 Ideal for both hard-pack and loose trail

SIDEWALL BELTS

3/1

Aramid

LOAD RATING

855 LBS

1,100 LBS



PRO ARMOR MUD XC

 Designed as the perfect mud-trail crossover for a smooth ride on the trail and aggressive traction in the mud Dual-compound technology with harder durometer lugs promote extended wear, increasing tire life

• 10-ply construction means added protection in the toughest terrain

			TREAD DEPTH	TIRE WEIGHT	PLY RATING	SIDEWALL BELTS	LOAD RATING	RGR RZR GRL XXP XXP
14"	27" × 9" R14 5416947	FRONT	30mm	30 LBS			1,170 LBS	
14	27" × 11" R14 5416948	REAR		32 LBS	10	3	1,320 LBS	
14	29" × 10" R14 5416946	FRONT/		39 LBS	10		1,390 LBS	
15"	30" × 10" R15 5418253	REAR		39 LBS	-		1,280 LBS	

*ONLY COMPATIBLE WITH RANGER XD 1500



PRO ARMOR HD-K

• Designed to provide a smooth ride and aggressive traction in all riding terrains • Triple-belted sidewall provides extreme protection and extends the tire life • Quad belt tread core offers superior protection and longer tread life

			TREAD DEPTH	TIRE WEIGHT	PLY RATING	SIDEWALL BELTS	LOAD RATING	RGR RZR GRL XXP
14"	29" × 10" R14 5417507	FRONT/ REAR	31.75 mm	40 LBS	10	3/1 Aramid	1,320 LBS	



• Harder durometer lugs promote extended wear, increasing tire life

TREAD DEPTH

31.7 mm

TIRE WEIGHT

28 LBS

32 LBS

PLY RATING

10

PRO ARMOR HARVESTER

• All-around work horse with tread life of

PRO ARMOR XD-K

• Unique full-face tread design

26 × 9" R12

26 × 11" R12

5415757

5415756

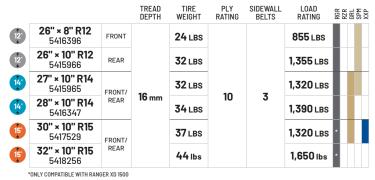
• 26" Aramid fiber-belted tire to tackle any terrain

FRONT

REAR

• Tread pattern designed to withstand anything from the farmyard to the pastures and the trail

• With 10-ply, it can carry the load day in and day out





PRO ARMOR PRESERVE

• Turf-friendly for areas where low-impact from tire tread is needed • Rounded profile and special tread pattern to limit footprint

			TREAD DEPTH	TIRE WEIGHT	PLY RATING	SIDEWALL BELTS	LOAD RATING	RGR RZR GRL SPM XXP
12	26" × 8" R12 5416403	FRONT		24 LBS			855 LBS	
12	26" × 10" R12 5416402	REAR	16 mm	28 LBS	10	3	1,320 LBS	
4	27" × 10" R14 5416348	FRONT/ REAR		28 LBS			1,390 LBS	



PRO ARMOR MUD XC

• Designed as the perfect mud-trail crossover for a smooth ride on the trail and aggressive traction in the mud

• Dual-compound technology with harder durometer lugs

promote extended wear, increasing tire life

• 10-ply construction means added protection in the toughest terrain

			TREAD DEPTH	TIRE WEIGHT	PLY RATING	SIDEWALL BELTS	LOAD RATING	RGR RZR GRL SPM
2	7" × 9" R14 5416947	FRONT		30 LBS			1,170 LBS	
2	7" × 11" R14 5416948	REAR	30mm	32 LBS	10	3	1,320 LBS	
1 29	9" × 10" R14 5416946	FRONT/		39 LBS	10		1,390 LBS	
5	0" × 10" R15 5418253	REAR		39 LBS			1,280 LBS	*

*ONLY COMPATIBLE WITH RANGER XD 1500

PRO ARMOR MUD XT

- Aggressive traction in the mud
- Dual-compound technology with harder durometer lugs to promote extended wear and increase tire life
- 10-ply construction for added protection in the toughest terrain

			TREAD DEPTH	TIRE WEIGHT	PLY RATING	SIDEWALL BELTS	LOAD RATING	RGR RZR GRL XXP XXP
15"	32" × 9" R15 5417530	FRONT/ REAR	30 mm	41 LBS	10	3	1, 320 LBS	





Flexible "grippy" treadAggressive side bite





PRO ARMOR DUAL-THREAT

Dual-compound technology and radial construction offer performance in all terrains
Softer durometer rubber on outer edge for overall superior grip and feel
Harder durometer rubber in the middle for increased traction during acceleration and longer tread life

			TREAD DEPTH	TIRE WEIGHT	PLY RATING	SIDEWALL BELTS	LOAD RATING	RGR RZR GRL SPM XXP
14"	26" × 9" R14 5416340	FRONT		27 LBS			910 LBS	
14"	26" × 11" R14 5416341	REAR		30 LBS			1,110 LBS	
14"	29" × 9" R14 5416342	FRONT	16mm	30 LBS	10	3	1,110 LBS	
14"	29" × 11" R14 5416343	REAR		35 LBS			1,320 LBS	
15"	32" × 10" R15 5416753	FRONT/ REAR	-	38 LBS			1,990 LBS	*

*ONLY COMPATIBLE WITH RANGER XD 1500



PRO ARMOR PRO RUNNER

- Designed to be lightweight, high-performance and quicker in corners/flats
- Triple-belted sidewalls offer extra protection where it's needed the most
- Lug separation provides a great grip and an easy clean in mud and sand

			TREAD DEPTH	TIRE WEIGHT	PLY Rating	SIDEWALL BELTS	LOAD RATING	RGR RZR GRL XXP XXP
15	30" × 9" R15 5417531		14mm	30 LBS	8	3	1,170 LBS	*
15	32" × 9.5" R15 5417532	FRONT/ REAR		36 LBS			1, 390 LBS	*
15	33" × 9.5" R15 5417533			38 LBS			1,480 LBS	



PRO ARMOR ATTACK 2.0

- Engineered for excellent hard-pack performance
- Dual-compound technology and radial construction offer performance in all terrains
- Tight tread pattern for quieter ride



*ONLY COMPATIBLE WITH RANGER XD 1500

PRO ARMOR CRAWLER XG

Built to crawl over all obstacles, both large and small

A soft, sticky compound makes this tire ideal for both rock crawling and desert running
8-ply, triple-belted ballistic sidewalls resist punctures

			TREAD DEPTH	TIRE WEIGHT	PLY RATING	SIDEWALL BELTS	LOAD RATING	RGR	RZR	SPM XXP
14 ⁻	30" × 10" R14 5415616	FRONT/ REAR	20mm	38 LBS			1,280 LBS			
14-	32" × 10" R14 5416113			41 LBS		3	1,420 LBS			
15"	28" × 10" R15 5416346			33 LBS	8		1,100 LBS			
15"	30" × 10" R15 5416397			39 LBS			1,280 LBS			
15"	32" × 10" R15 5416699			42 LBS			1,390 LBS			
15"	33" × 10" R15 5418255			44 LBS			1,520 LBS			
16° ↓	32" × 10.5" R16 5416401			44 LBS			1,420 LBS			

*ONLY COMPATIBLE WITH RANGER XD 1500



PRO ARMOR CRAWLER AT

Directional tread for optimal performance

- Greater lug separation for easy mud clean out
- 8-ply, triple-belted ballistic sidewalls resist punctures

30" × 10" R15 5417534 FRONT/ 36 LBS 1,280 LBS 1,280 LBS	SPM CRL	RGR R7R		LOAD RATING	SIDEWALL BELTS	PLY RATING	TIRE WEIGHT	TREAD DEPTH			
DEAD DEAD DEAD		•	BS	1,280 LBS	7	0	36 LBS	10	FRONT/		15
32" × 10" R15 39 LBS 1,390 LBS		*	BS	1,390 LBS	5	8	39 LBS	I&mm	REAR	32" × 10" R15 5417535	15

*ONLY COMPATIBLE WITH RANGER XD 1500

PRO ARMOR CRAWLER XR

- Premium grip for all terrains, from the trail to the rocks
- Square block profile for even surface contact
- A tougher durometer than the XG to take on the toughest the trail has to offer

			TREAD DEPTH	TIRE WEIGHT	PLY RATING	SIDEWALL BELTS	LOAD RATING	RGR RZR GRL XXP XXP
14"	28" × 10" R14 5415536		16mm	32 LBS		3	1,140 LBS	
15"	30" × 10" R15 5418254	FRONT/		37 LBS	8		1,280 LBS	*
15"	32" × 10" R15 5416114	REAR		39 LBS	0		1,390 LBS	*
15"	33" × 10" R15 5417174			39 LBS			1,390 LBS	

*ONLY COMPATIBLE WITH RANGER XD 1500



- Ideal for overlanding, rock crawling and desert running with a soft, sticky compound
- Built to maneuver over large and small obstacles
- 8-ply, triple-belted ballistic sidewalls with anti-puncture strength

			TREAD DEPTH	TIRE WEIGHT	PLY RATING	SIDEWALL BELTS	LOAD RATING	RGR RZR GRL SPM XXP
15	30" × 10" R15 5418329	FRONT/	00	38 LBS	8	3	1,280 LBS	*
15	32" × 10" R15 5418110	REAR	20mm	42 LBS			1,390 LBS	*

7



 Provides traction and durability

 Built to perform in hard sand, jagged rocks or any other extreme terrain



PRO ARMOR CRAWLER XP

• Ideal for overlanding, rock crawling and desert running with a soft, sticky compound

• Built to maneuver over large and small obstacles

• 8-ply, triple-belted ballistic sidewalls with anti-puncture strength





PRO ARMOR CRAWLER XG

• Built to crawl over all obstacles, both large and small

• A soft, sticky compound makes this tire ideal for both rock crawling and desert running • 8-ply, triple-belted ballistic sidewalls resist punctures

			TREAD DEPTH	TIRE WEIGHT	PLY RATING	SIDEWALL BELTS	LOAD RATING	RGR	RZR GRI	SPM XXP
14	30" × 10" R14 5415616		20mm	38 LBS			1,280 LBS			
14	32" × 10" R14 5416113	FRONT/ REAR		41 LBS		3	1,420 LBS			
15	28" × 10" R15 5416346			33 LBS			1,100 LBS			
15"	30" × 10" R15 5416397			39 LBS	8		1,280 LBS			
15	32" × 10" R15 5416699			42 LBS			1, 390 lbs	•		
15	33" × 10" R15 5418255			44 LBS			1,520 LBS			
16° ↓	32" × 10.5" R16 5416401			44 LBS			1,420 LBS			

*ONLY COMPATIBLE WITH RANGER XD 1500



PRO ARMOR ATTACK 2.0

• Engineered for excellent hard-pack performance

• Dual-compound technology and radial construction offer performance in all terrains

• Tight tread pattern for quieter ride

*ONLY COMPATIBLE WITH RANGER XD 1500

			TREAD DEPTH	TIRE WEIGHT	PLY Rating	SIDEWALL BELTS	LOAD RATING	RGR RZR GRL SPM XXP
15	28" × 10" R15 5416344			32 LBS			1,110 LBS	
15	30" × 10" R15 5416345	FRONT/ REAR	25mm	38 LBS	10	3	1,235 LBS	•
15	32" × 10" R15 5418252			44 LBS			1,390 LBS	•



PRO ARMOR DUAL-THREAT

- Dual-compound technology and radial construction offer performance in all terrains
- Softer durometer rubber on outer edge for overall superior grip and feel

• Harder durometer rubber in the middle for increased traction during acceleration and longer tread life





PRO ARMOR PRO RUNNER

• Designed to be lightweight, high-performance and quicker in corners/flats • Triple-belted sidewalls offer extra protection where it's needed the most

• Lug separation provides a great grip and an easy clean in mud and sand

			TREAD DEPTH	TIRE WEIGHT	PLY RATING	SIDEWALL BELTS	LOAD RATING	RGR RZR GRL SPM XXP
15"	30" × 9" R15 5417531			30 LBS			1,170 LBS	*
15"	32" × 9.5" R15 5417532	FRONT/ REAR	14 _{mm}	36 LBS	8	3	1, 390 LBS	*
15"	33" × 9.5" R15 5417533			38 LBS			1,480 LBS	



PRO ARMOR CRAWLER AT

- Directional tread for optimal performance
- Greater lug separation for easy mud clean out
- 8-ply, triple-belted ballistic sidewalls resist punctures



*ONLY COMPATIBLE WITH RANGER XD 1500



PRO ARMOR CRAWLER XR

- Premium grip for all terrains, from the trail to the rocks
- Square block profile for even surface contact
- A tougher durometer than the XG to take on the toughest the trail has to offer

			TREAD DEPTH	TIRE WEIGHT	PLY RATING	SIDEWALL BELTS	LOAD RATING	RGR RZR GRL XXP XXP
14"	28" × 10" R14 5415536			32 LBS		3	1,140 lbs	
15	30" × 10" R15 5418254	FRONT/		37 LBS	0		1,280 LBS	*
15"	32" × 10" R15 5416114	REAR		39 LBS	8		1, 390 LBS	*
15"	33" × 10" R15 5417174			39 LBS			1, 390 LBS	

*ONLY COMPATIBLE WITH RANGER XD 1500



PRO ARMOR ATTACK

- The best all-purpose tire for all-season traction in any terrain
- Unique, full-face tread design
- Harder durometer lugs promote extended wear, increasing tire life
- Wider spaced lugs provide more grip in softer terrain

			TREAD DEPTH	TIRE WEIGHT	PLY RATING	SIDEWALL BELTS	LOAD RATING	RGR RZR GRL SPM XXP
14.	26" × 9" R14 5415613	FRONT	07	28 LBS	0	7	910 LBS	
14-	26" × 11" R14 5415614	REAR	23mm	32 LBS	8	3	1,320 LBS	



- Paddles provide traction and durability in soft sand
- Built to float on top of sand



 Triple-belted sidewall to resist puncture

 Purpose-built, long lasting tread patterns

FRONT

REAR

PRO ARMOR SAND 12XT

• Unique 3-tier concave design on front tires

- Wider rear tires for more traction, plus better grip and flotation on the sand
- 12 paddles for optimized performance on non-turbo models
- 28mm paddle depth specifically designed for increased traction, while limiting sand throw





PRO ARMOR SAND 16XT

- Unique 3-tier concave design on front tires
- ${\scriptstyle \bullet}\,$ Wider rear tires with additional paddles for more traction, better grip and flotation on the sand
- 16 paddles for optimized performance and traction on turbo models
- ${\scriptstyle \bullet}\,$ 28mm paddle depth specifically designed for increased traction, while limiting sand throw






PRO ARMOR TREKKER

- Specialized tread design provides a quiet ride
- Graduated lug depth maximizes the contact patch for ultimate predictability

8-ply, triple belted nylon construction



PRO ARMOR PRESERVE

Turf-friendly for areas where low-impact from tire tread is needed
Rounded profile and special tread pattern to limit footprint

			TREAD DEPTH	TIRE WEIGHT	PLY RATING	SIDEWALL BELTS	LOAD RATING	RGR RZR GRL XXP XXP
12" +	26" × 8" R12 5416403	FRONT		24 LBS			855 LBS	
↑ 12" ↓	26" × 10" R12 5416402	REAR	16 mm	28 LBS	10	3	1,320 LBS	
14	27" × 10" R14 5416348	FRONT/ REAR		28 LBS			1, 390 LBS	



X TERRAIN

- Built to perform through the toughest obstacles on any trail
- Durability-driven design to provide a comfortable, confident ride
- 8-ply, triple-belted ballistic sidewalls resist punctures

			TREAD DEPTH	TIRE WEIGHT	PLY RATING	SIDEWALL BELTS	LOAD RATING	RGR RZR GRL
14	27" × 9" R14 5418330	FRONT		26 lbs			805 LBS	
14	27" × 11" R14 5418331	REAR	16 mm	31 lbs	8	3	965 LBS	
14	29" × 9" R14 5418332	FRONT	10 mm	30 lbs	0	3	1,100 LBS	
14	29" × 11" R14 5418333	REAR		35 lbs			1, 320 LBS	



PRO ARMOR XD-K

- 26" Aramid fiber-belted tire to tackle any terrain
- Unique full-face tread design
- Harder durometer lugs promote extended wear, increasing tire life

			TREAD DEPTH	TIRE WEIGHT	PLY RATING	SIDEWALL BELTS	LOAD RATING	RGR RZR GRL SPM XXP
12° ↓	26 × 9" R12 5415756	FRONT	71.7	28 LBS	10	3/1	855 LBS	
12°	26 × 11" R12 5415757	REAR	31.7 mm	32 LBS	10	Aramid	1,100 LBS	



PRO ARMOR HARVESTER

- All-around work horse with tread life of
- Tread pattern designed to withstand anything from the farmyard to the pastures and the trail
- With 10-ply, it can carry the load day in and day out

			TREAD DEPTH	TIRE WEIGHT	PLY RATING	SIDEWALL BELTS	LOAD RATING	RGR RZR GRL SPM XXP
12° ↓	26" × 8" R12 5416396	FRONT		24 LBS			855 LBS	
12° ↓	26" × 10" R12 5415966	REAR		32 LBS			1,355 LBS	
14	27" × 10" R14 5415965	FRONT/		32 LBS		_	1,320 LBS	
14"	28" × 10" R14 5416347	REAR	16 mm	34 LBS	10	3	1, 390 LBS	
15	30" × 10" R15 5417529	FRONT/		37 LBS			1,320 LBS	•
15	32" × 10" R15 5418256	REAR		44 lbs			1,650 lbs	•

*ONLY COMPATIBLE WITH RANGER XD 1500



PRO ARMOR HD-K

- Designed to provide a smooth ride and aggressive traction in all riding terrains
- Triple-belted sidewall provides extreme protection and extends the tire life
- ${\ensuremath{\, \bullet }}$ Quad belt tread core offers superior protection and longer tread life



			TREAD DEPTH	TIRE WEIGHT	PLY RATING	SIDEWALL BELTS	LOAD RATING	RGR RZR GRL XXP XXP
14" ↓	29" × 10" R14 5417507	FRONT/ REAR	31.75 mm	40 LBS	10	3/1 Aramid	1,320 LBS	



Handles extreme cold

 Holds shape and provides traction





PRO ARMOR XD-K

• 26" Aramid fiber-belted tire to tackle any terrain

• Unique full-face tread design

• Harder durometer lugs promotes extended wear, increasing tire life

			TREAD DEPTH	TIRE WEIGHT	PLY RATING	SIDEWALL BELTS	LOAD RATING	RGR RZR GRL XXP XXP
12" •	26 × 9" R12 5415756	FRONT	28 LBS		3/1	855LBS		
12" +	26 × 11" R12 5415757	REAR	31.7 mm	32 LBS	10	Aramid	1,100 LBS	



PRO ARMOR ATTACK 2.0

• Engineered for excellent hard-pack performance

• Dual-compound technology and radial construction offer performance in all terrains

• Tight tread pattern for quieter ride



PRO ARMOR WHITEOUT

• Extra wide tires for flotation in snow

- Cross-hatched tread pattern designed for superior snow traction with limited digging
- 2-ply sidewall designed to balloon for maximum use of its 15" wide contact patch

Stud compatible





PRO ARMOR HARVESTER

- All-around work horse with tread life of
- Tread pattern designed to withstand anything from the farmyard to the pastures and the trail

• With 10-ply, it can carry the load day in and day out

			TREAD DEPTH	TIRE WEIGHT	PLY RATING	SIDEWALL BELTS	LOAD RATING	RGR GRL XXP
12	26" × 8" R12 5416396	FRONT		24 LBS			855 LBS	
12	26" × 10" R12 5415966	REAR		32 LBS			1,355 LBS	
14"	27" × 10" R14 5415965	FRONT/		32 LBS			1,320 LBS	
14"	28" × 10" R14 5416347	REAR	16 mm	34 LBS	10	3	1,390 LBS	
15	30" × 10" R15 5417529	FRONT/		37 LBS			1,320 LBS	*
	32" × 10" R15 5418256	REAR		44 lbs			1,650 LBS	*

*ONLY COMPATIBLE WITH RANGER XD 1500



PRO ARMOR HD-K

• Designed to provide a smooth ride and aggressive traction in all riding terrains

- Triple-belted sidewall provides extreme protection and extends the tire life
- Quad belt tread core offers superior protection and longer tread life

			TREAD DEPTH	TIRE WEIGHT	PLY RATING	SIDEWALL BELTS	LOAD RATING	RGR RZR GRL SPM XXP
14"	29" × 10" R14 5417507	FRONT/ REAR	31.75 mm	40 LBS	10	3/1 Aramid	1,320 LBS	



PRO ARMOR ATTACK

- The best all-purpose tire for all-season traction in any terrain
- Unique, full-face tread design
- Harder durometer lugs promote extended wear, increasing tire life
- Wider spaced lugs provide more grip in softer terrain

			TREAD DEPTH	TIRE WEIGHT	PLY RATING	SIDEWALL BELTS	LOAD RATING	RGR GRL SPM XXP
14"	26" × 9" R14 5415613	FRONT	23mm	28 LBS	0	3	910 LBS	
14"	26" × 11" R14 5415614	REAR	ZJmm	32 LBS	0	3	1,320 LBS	



KNOW YOUR WHEELS

STEP 1: SELECT SERIES

4	=	40-SERIES
5	=	50-SERIES
6	=	60-SERIES

STEP 2: CHOOSE LOAD RATING

1 = <800 LBS 2 = 801 - 1,300 LBS **3 =** 1,301 - 1,600+ LBS

STEP 3: PICK STYLE

OFFSET / BEADLOCK / COLOR INCREASE OFFSET FROM STOCK = NARROWER STANCE

DECREASE OFFSET FROM STOCK = WIDER STANCE

FORGED BEADLOCK RINGS

14" FORGED BEADLOCK RINGS 4203 BEADLOCK & HD DUAL BEADLOCK (Includes Bolts) MACHINED: 1522244-266

4301 BEADLOCK REPLACEMENT & HD DUAL BEADLOCK MATTE BLACK: 1523146-458

15" FORGED BEADLOCK RINGS 5203 BEADLOCK (Includes Bolts

MACHINED: 1522240-266

5301 BEADLOCK REPLACEMENT MATTE BLACK: 1523147-458

14

B 5201			RGR RZR GRI
WEIGHT: 17.1 LE	S LOAD RA	ATING: 1,300 LBS	OFFSET: +4
ACCENT: MATTE BLACK:	FRONT/REAR FRONT/REAR	15" × 7" 15" × 7"	1523184-266 1523184-458
6 5202			

9 5202			RGR RZR GRL
WEIGHT: 17.8 LE	IS LOAD RA	ATING: 1,300 LBS	OFFSET: +4
ACCENT: MATTE BLACK:	FRONT/REAR FRONT/REAR	15" × 7" 15" × 7"	1523102-266 1523102-458

0 5203 BEADLOCK **0 0** RGR RZR GRL WEIGHT: 16 LBS LOAD RATING: 1,300 LBS OFFSET: +38 MATTE BLACK: FRONT/REAR 15" × 7" 1522435-458

5204 O **RGR RZR GRL** WEIGHT: 13.5 LBS LOAD RATING: 1,300 LBS **OFFSET:** +55 MATTE BLACK: FRONT/REAR 15" × 7" 1522550-458

RZR

RZR

6 5205 FRONT WEIGHT: 15 LBS LOAD RATING: 900 LBS OFFSET: -4 REAR WEIGHT: 20 LBS LOAD RATING: 900 LBS OFFSET: -38 MATTE BLACK: FRONT 1523727-458 15" × 8" 15" × 10" 1523728-458 REAR

6 5206 **5** RGR RZR XXP

WEIGHT: 15.5 LBS LOAD RATING: 1,200 LBS OFFSET: +55 MATTE BLACK: FRONT/REAR 1524041 15" × 7" ONLY COMPATIBLE WITH RZR PRO R/4, RZR TURBO R/4, RANGER XD 1500 & ALL XPEDITION. NOT COMPATIBLE WITH RANGER CREW XD 1500

(1) 5207/5303 **(5)**

ONLY COMPATIBLE WITH RZR PRO R/4 & RZR TURBO R/4

		—	
		LOAD RATING: 1,260 LBS	OFFSET: -4
REAR WEIGHT	: 18 FR2	LOAD RATING: 1,670 LBS	OFFSET: -38
MATTE BLACK:	FRONT	15" × 8"	1524043
	REAR	15" × 10"	1524042

WEIGHT: 17 LBS LOAD RATING: 1,600 LBS OFFSET: +38 FRONT/RFAR 15" × 7" 1523282 ACCENT: MATTE BLACK: FRONT/REAR 15" × 7' 1523266

6 5302 BEADLOCK **5** RZR XXP

WEIGHT: 16.5 LBS LOAD RATING: 1,670 LBS OFFSET: +55 MATTE BLACK: FRONT/REAR 15" × 7" 1524038 ONLY COMPATIBLE WITH RZR PRO R/4, RZR TURBO R/4 & ALL XPEDITION

NEW 5304 BEADLOCK 5 RGR RZR XXP WFIGHT: 16 | BS LOAD RATING: 1.600 LBS OFFSET: +62

MATTE BLACK: FRONT/REAR 15" × 7" 1525420 ONLY COMPATIBLE WITH RZR PRO R/4, RZR TURBO R/4 & ALL XPEDITION

1 5305 BEADLOCK

WEIGHT: 18.5 LBS LOAD RATING: 1,650 LBS OFFSET: +38 MATTE BLACK: FRONT/REAR 15" × 7' 1525455

RZR

RGR RZR XXP

N=W= 5306 5			RGR <mark>RZR</mark> XXF
WEIGHT: 15 LBS	LOAD R	ATING: 1,740 LBS	OFFSET: +6
	/REAR	15" x 7"	152568

1ATTE BLACK: FRONT/REAR ONLY COMPATIBLE WITH RZR PRO R/4, RZR TURBO R/4, RANGER XD 1500/4 & ALL XPEDITION NEW

0 5307 5

WEIGHT: 16 LBS	LOAD F	RATING: 1,740 LBS	OFFSET: +62
MATTE BLACK:	FRONT/REAR	15" × 7"	1525686
ONLY COMPATIBLE WI	TH RZR PRO R/4, RZR 1	URBO R/4, RANGER XD 150	0/4 & ALL XPEDITION

P 5307 8	BEADLOC	K 互	RGR RZR XXP
WEIGHT: 18 LBS	LOAD F	RATING: 1,740 LBS	OFFSET: +62
MATTE BLACK:	FRONT/REAR	15" × 7"	1525688
ONLY COMPATIBLE WI	TH RZR PRO R/4, RZR T	URBO R/4, RANGER XD 15	00/4 & ALL XPEDITION



ACCENT: FR MATTE BLACK: FRO

6 4202 **0**

E 4204 O

	102	The last	
14 2	62		
10		N ADS	1 Pal
1.1	19 20 A		-30
. 4	1 Inc	J /	-
- m		1.00	
1	-	LANK Y	
a l	AN	1	
- ille		0.00	
	1 Ju	Th.	
	TENE/		/
A. A.	N Ins	N. C.	1
al man	5	and the	11
-lest-		Warmen and	
	- LAR	in der	
	a frank and	Prove and	Profest.
	Sector 1		-







BEADLOCK REQUIRED



BEADLOCK INCLUDED



INNER & OUTER BEADLOCK INCLUDED

		SPM
LOAD RA	ATING: 800 LBS	OFFSET: -35
ONT/REAR	14" × 10"	1522958
	RGR	RZR GRL SPM

	 LOAD RATING: 900 LBS LOAD RATING: 1,300 LBS	OFFSET: +9 OFFSET: +9
ACCENT:	 14" × 7" 14" × 8"	1522956-266 1522957-266
MATTE BLACK:	 14" × 7" 14" × 8"	1522956-458 1522957-458

NOT COMPATIBLE WITH RZR XP 4 1000/1000 '18-24, XP 4 TURBO/TURBO '18-19

RGR RZR GRL SPM

	: 12.8 LBS LOAD RATING: 900 LBS 13.5 LBS LOAD RATING: 1,300 LB	OFFSET: +4 S OFFSET: -9
ACCENT:	FRONT 14"×7" REAR 14"×8"	1522544-266 1522545-266
MATTE BLACK:	FRONT 14" × 7" REAR 14" × 8"	1522544-458 1522545-458

NOT COMPATIBLE WITH RZR XP 4 1000/1000 18-24, XP 4 TURBO/TURBO 18-19

0 4203 BEAD	LOCKOO	RGR RZ	ZR GRL SPM
FRONT WEIGHT 13 BS		0189	OFFSET: +4

FRONT WEIGHT: 1	3 LBS LOAD RATING: 900 LBS	OFFSET: +4
REAR WEIGHT: 1	4.5 LBS LOAD RATING: 1,300 LBS	OFFSET: -9
	FRONT 14"×7" REAR 14"×8"	1522238-458 1522239-458

RGR RZR GRL SPM

	 LOAD RATING: 900 LBS LOAD RATING: 1,300 LBS	OFFSET: +4 OFFSET: -9
ACCENT:	 14" × 7" 14" × 8"	1522546-266 1522547-266
MATTE BLACK:	 14" × 7" 14" × 8"	1522546-458 1522547-458

4205	2	RGR RZR GRL SPM
	: 10.5 LBS LOAD RATIN : 12.5 LBS LOAD RATIN	
MATTE BLACK:	FRONT 14" × 7" REAR 14" × 8"	1521507-521 1521508-521
LUSTER:	FRONT 14" × 7" REAR 14" × 8"	1521507-410 1521508-410

6 4206 O

RZR SPM

		LOAD RATING: 900 LBS LOAD RATING: 1,300 LBS	OFFSET: +4 OFFSET: -9
MATTE BLACK:	FRONT T		1522542-458 1522543-458

4301 BEADLOCK RGR RZR GRL SPM

WEIGHT: 16 LBS	LOAD R	ATING: 1,600 LBS	OFFSET: +38		
ACCENT:	FRONT/REAR	14" × 7"	1523284		
MATTE BLACK:	FRONT/REAR	14" × 7"	1523283		
NOT COMPATIBLE WITH RZR XP 4 1000/1000 '18-24, XP 4 TURBO/TURBO '18-19					

0 4302 E	RZR		
WEIGHT: 15 LBS	LOAD RATING: 1,600 LBS		OFFSET: +58
MATTE BLACK:	FRONT/REAR	14" × 7"	5418036

J 4303			RZR
WEIGHT: 13 LBS	LOAD RATING: 1,200 LBS		OFFSET: +58
MATTE BLACK:	FRONT/REAR	14" × 7"	5418037

K HD DUAL BEADLOCK RGR RZR GRL SPM

WEIGHT: 40 LB	S LOAD	RATING: 1,600 LBS	OFFSET: +28
MATTE BLACK:	FRONT/REAR	14" × 7"	1524022-458

O Beadlock required

O Lug Nuts required

5 Wheels with 5 Lug Nuts.

Only compatible with RZR Pro R/4 & RZR Turbo R/4.







MY24 WHEEL & TIRE BROCHURE JULY